

Credit update

March 23rd 2018



Disclaimer

This presentation contains forward-looking statements within the meaning of the federal securities laws, including, without limitation, statements about the plans, strategies and prospects of CGG S.A.("the Company"). These forward-looking statements are subject to risks and uncertainties that may change at any time, and, therefore, the Company's actual results may differ materially from those that were expected. The Company based these forward-looking statements on its current assumptions, expectations and projections about future events. Although the Company believes that the expectations reflected in these forward-looking statements are reasonable, it is very difficult to predict the impact of known factors and it is impossible for us to anticipate all factors that could affect our proposed results. All forward-looking statements are based upon information available to the Company as of the date of this presentation. Important factors that could cause actual results to differ materially from management's expectations are disclosed in the Company's periodic reports and registration statements filed with the Securities and Exchange Commission (SEC) and the Autorité des Marchés Financiers (AMF). Investors are cautioned not to place undue reliance on such forward-looking statements. The Company assumes no obligation to update or revise any forward-looking or other statements. Actual results may vary materially.

The information contained in this presentation may be updated, completed, revised and amended and such information may change materially in the future. The Company is under no obligation to update or keep current the information contained in this presentation. The information contained in this presentation has not been independently verified. No representation, warranty or undertaking, express or implied, is made as to, and no reliance should be placed on, the fairness, accuracy, completeness or correctness of the information or the opinions contained herein. Neither the Company nor any of its respective affiliates, advisors or representatives shall have any liability whatsoever (in negligence or otherwise) for any loss howsoever arising from any use of this presentation or its contents or otherwise arising in connection with the presentation.

The information and opinions contained in this presentation is provided as at the date of this presentation and are subject to change without notice. All information not separately sourced are from the Company's data.

Certain financial data included in this presentation consists of "non-IFRS financial measures". These non-IFRS financial measures may not be comparable to similarly titled measures presented by other entities, nor should they be construed as an alternative to other financial measures determined in accordance with International Financial Reporting Standards. Although the Company believes these non-IFRS financial measures provide useful information to users in measuring the financial performance and condition of its business, users are cautioned not to place undue reliance on any non-IFRS financial measures and ratios included in this presentation.

Market and competitive position data in this presentation has generally been obtained from industry publications and surveys or studies conducted by third-party sources. There are limitations with respect to the availability, accuracy, completeness and comparability of such data. The Company has not independently verified such data and can provide no assurance of its accuracy or completeness. Certain statements in this presentation regarding the market and competitive position data are based on the internal analyses of the Company, which involve certain assumptions and estimates. These internal analyses have not been verified by any independent sources and there can be no assurance that the assumptions or estimates are accurate.

This document does not constitute or form part of, and should not be construed as, an offer to sell or issue or the solicitation of an offer to purchase securities of the Company or any of the Company's subsidiaries (the "Group"), or an inducement to enter into investment activity, in any jurisdiction. This presentation is for information purposes only and is not a prospectus, disclosure document or other offering document under any law, nor does it form part of any present or future invitation, recommendation or offer to purchase or sell securities of the Group in any jurisdiction. No part of this presentation, nor the fact of its distribution, should form the basis of, or be relied on in connection with any contract or commitment or investment decision whatsoever.

If there is any subsequent offering of any security of the Company or any of its subsidiary, it will be made pursuant to separate and distinct offering documentation, and in such case the information in this presentation will be superseded in its entirety by any such offering documentation in final form. In addition, as this presentation only contains general, summary and selected information about the Group, it may omit material information about the Group and is not a complete description of the Group's business and the risks relating to it. Therefore, this presentation should not form the basis of any investment decision to purchase or sell the Group's securities. Any decision to purchase securities in the context of an offering of securities (if any) should be made solely on the basis of information contained in the offering documentation published in relation to such offering.

Any investor that intends to deal in any existing or prospective securities of the Company or any of its subsidiaries is required to make its own independent investigation and appraisal of the business and financial condition of the Group and the nature of the securities at the time of such dealing. You are deemed to represent that they possess, either individually or through their advisers, sufficient investment expertise to understand the risks involved in dealing in any such securities. No one has been authorised to give any information or to make any representations other than those contained in this presentation, and if given or made, such information or representations must not be relied upon as having been authorised by the Company or its affiliates.

The information in this presentation does not constitute financial advice (nor investment, tax, accounting or legal advice) and does not take into account an investor's individual investment objectives, including the merits and risks involved in an investment in the Company or its securities, or an investor's financial situation, tax position or particular needs. No recommendation is made as to how investors should exercise any investment decision.

CGG at a glance: operational perspective

- Based on revenues, largest Geoscience company globally
- Broad service offering and fully diversified profile
- Unrivalled data processing capabilities (via SIR*)
- One of the largest privately owned geophysical databases

A presence in the Geoscience sector throughout the value chain

GGR Geology, Geophysics & Reservoir

Processing, imaging and interpretation of geophysical data:

- Services to third parties who own the data
- Multi-Client business (CGG data library ownership)

Equipment

Design, manufacture and distribution of seismic acquisition equipment (e.g., seismic streamers, downhole gauges)

Data Acquisition

Geophysical data acquisition services on behalf of third parties, who own data or on a proprietary basis (on behalf of Multi-Client)

(FY17)

Revenue contribution

EBITDAs

contribution

\$820m (62%)

\$486m (100%)

\$241m (16%)

\$(6)m (0%)

\$289m (22%)

\$(47)m (0%)















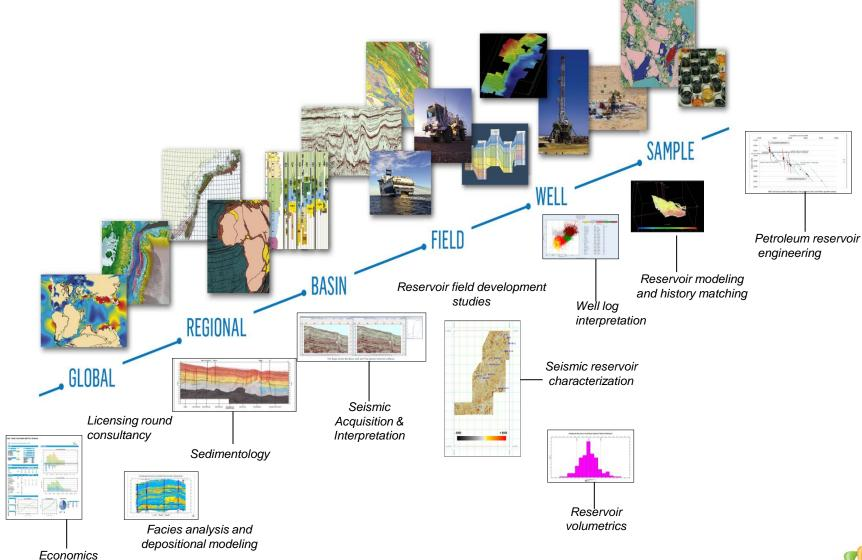








Geoscience solutions at all scales

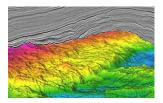




CGG provides cutting-edge technology and superior data processing capabilities to a wide range of O&G companies

1

Only global full service seismic and data interpretation company




2

Transformation of business profile and cash generation potential with appropriate cost base and capital structure



(3

High barriers to entry driven by technology investment and unique GGR processing capabilities



4

Well positioned MC library generating attractive returns



(5)

Long standing NOC/IOC customer base geared to an offshore recovery





Leading geoscience company with GGR at its core

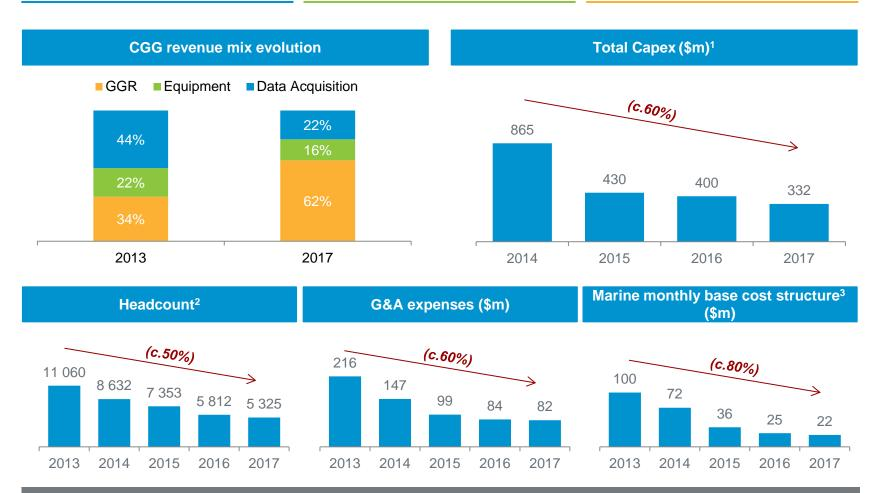
GGR

\$1,320mm

Imaging, Interpretation Library & Modelling Geophysical data is turned into actionable **Proprietary Multi Client Description** Equipment manufacturer information library Sophisticated algorithms to map challenging reservoirs Sercel is the leading Comprehensive portfolio equipment provider with a 4D capabilities for dynamic analysis of reservoirs of multi-disciplinary, multisubstantial installed base client products, including the Proprietary software for advanced seismic CGG industry's most recent and Designs, manufactures and interpretation differentiators technologically advanced supports a full range of high-State-of-the art technologies integrating depth seismic data library in key tech integrated equipment for imaged seismic data, well velocity and structural challenging environments locations information into a calibrated velocity model of reservoir Industry recognition, best in class processing capabilities and integrated offering ensures optimal positioning for recovery High demand for Sercel products, given strong need for replacement in land and marine after years of capex deferral Relevance to market Customers increasingly outsourcing processing needs Good visibility on lease rounds in core basins 2013 2017 **GGR** Equipment 22% Data Acquisition Revenue 44% 34% evolution (\$m) 16% 62% 22%

\$3,766mm

Transformation of business profile with de-emphasis on seismic vessels and right sized cost base



Current cost base substantially reduced with expectations of limited investment needed to meet 3-year growth plan

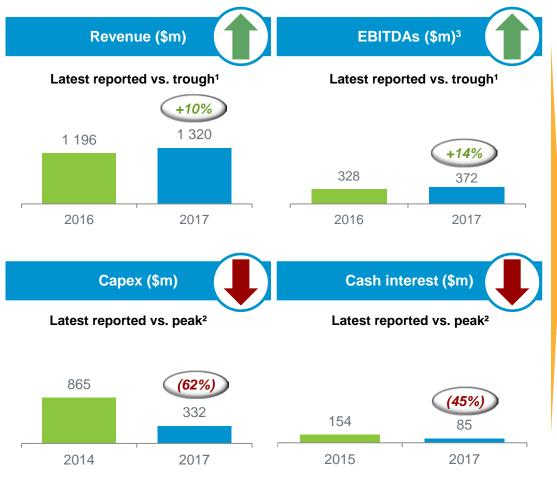


¹ Including change in fixed assets payables

² Including Manufacturing temporaries

³ Full cost base including Depreciation and Amortization

Resulting in a successfully transformed business well-positioned for cash flow generation potential...



Illustrative cash flow (\$m)						
\$m	2016	2017				
Revenue	1,196	1,320				
EBITDAs	328	372				
(-) Capex	(400)	(332)				
(-) Cash interest ⁶	(85)	(85)				
(-) Tax	(13)	(7)				
FCF before WC (170) (52) changes						
✓ Substantial current liquidity: \$575m ⁸						

✓ Net debt / 17 EBITDA: 1.7x✓ FCF positive in Q4 2017

CGG is well positioned to benefit from a market recovery following the successful completion of its restructuring and downsizing of its data acquisition vessel fleet



¹ 2013-2017 minimum; ² 2013-2017 maximum; ³ Before restructuring costs; ⁴ 35% margin from low end of guidance for 2018; ⁵ Guidance towards modest increase; ⁶ Pro forma interest for restructuring; ⁷ Assumed same as in 2017 without any refund; ⁸ Pro forma December 31, 2017 post restructuring

...combined with a conservative capital structure and significant liquidity

Capitalization (\$m)					
	Post Restru	cturing			
(\$m)	PF Amount	x EBITDA			
(Cash & cash equivalents)	(575)				
New 1L Senior Secured Notes	684 ¹				
New 2L Senior Secured Notes	454				
Gross senior secured debt	1,137	3.1x			
Net senior secured debt	562	1.5x			
Financial leases and other	65				
Gross total debt	1,202	3.2x			
Net total debt	627	1.7x			
Market capitalisation ²	1,170	3.1x			
Total capitalisation	1,797	4.8x			
LTM Dec-17 Adj. EBITDA		372			

Facilities details

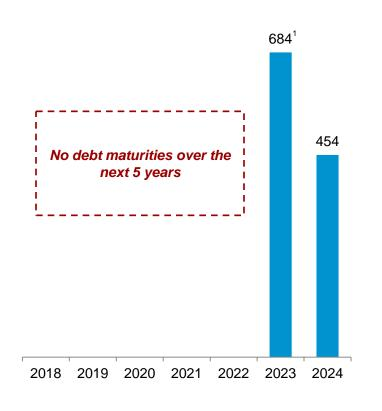
1st Lien Senior Secured Notes

- Maturity: Feb-23
- Call Schedule (until):
 - 21-May-18: Par
 - 21-Aug-18: 103.01
 - 21-Feb-21: Make whole
 - After 21-Feb-21: Par
- Pricing: L+650bps; 1% floor + 2.05% PIK

2nd Lien Senior Secured Notes

- Maturity: Feb-24
- Call Schedule (until):
 - 21-Feb-20: 120.0
 - 21-Feb-21: 112.5
 - After 21-Feb-21: Par
- Pricing: L/E+400bps; 1% floor + 8.5% PIK

Post-restructuring debt profile (\$m)





Source: Company information

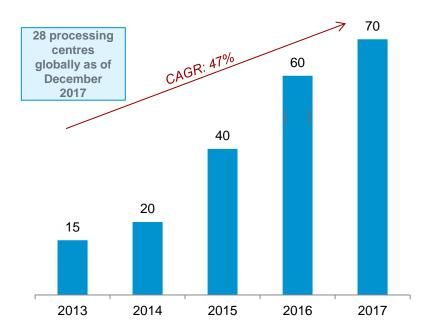
¹ Includes 3% roll-over fee on the first lien; ² Market capitalisation as of 20-Mar-18 of €954mm, translated into \$ using EUR/USD of 1.2262

3

GGR benefits from high barriers to entry driven by technology investment and unique processing capabilities

High-performance computing and data interpretation capabilities

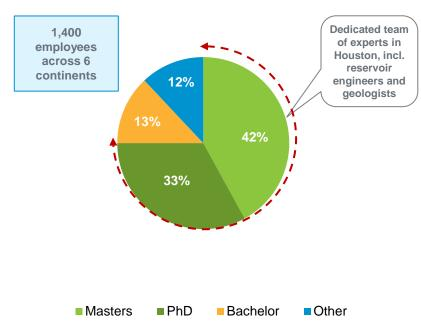
CGG's computing power (PFlops)



Industry-leading computing power globally, optimizing CGG's ability to process complex algorithms

Recognized centre of excellence

Subsurface Imaging & Reservoir workforce by education

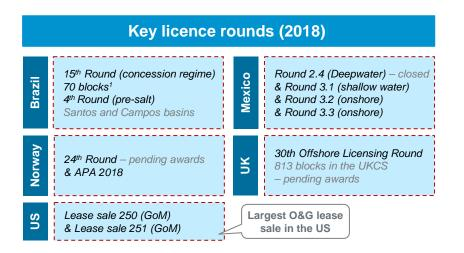


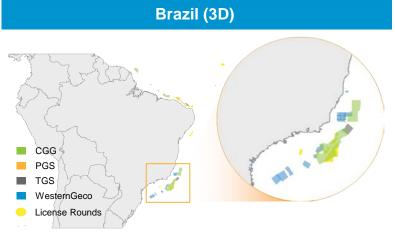
Track record relying on a highly skilled workforce ensures strong relationship and business continuity

Strong positioning as a result of proprietary technology, human capital and unique portfolio of algorithms



Extensive and technologically-advanced Multi Client library, well positioned in key offshore O&G basins

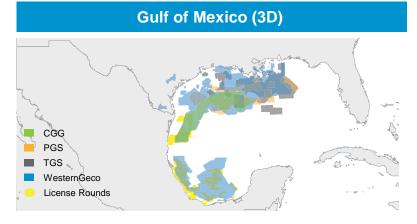




Tripartite decision making process

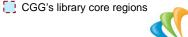
CGG has a long history of working together with various parties to maximize visibility for future licensing rounds





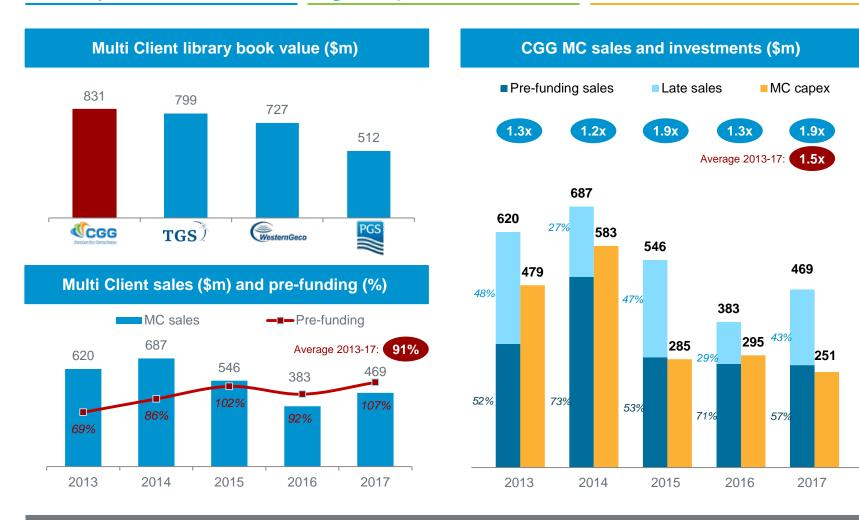
Oil price recovery has led to increased tendering activity, particularly in the regions where CGG's library is best positioned

Source: Petroleum Economist, Equity research, Company information Note: Only 3D maps shown; UKCS = UK Continental Shelf





MC library investments are largely pre-funded and generate multi-year returns through repeat sales



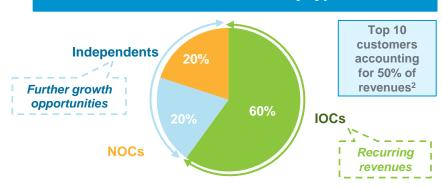
CGG has a well invested and profitable MC library with substantial pre-funding rates and late sales potential





Long standing relationships with customer base geared to offshore recovery

Customer breakdown by type¹

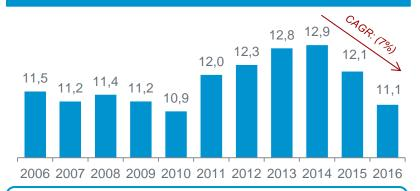


CGG's strong industry reputation built over c. 90 years provides a flow of recurring revenues

"Globally speaking, the industry did not invest much in the last three years, \$400 billion instead of \$750 billion previously. So, this type of slowing investments will have an impact for five years after the decisions."

Total, 4Q 2017 earnings

Declining average reserve life of E&P Majors³



Declining average reserve life is expected to drive further exploration in the medium-term

"You may also have seen that Shell and our partners won 9 exploration blocks located in the deep-water Mexican Gulf of Mexico... And that will complement, of course, our existing position in the region. And I can assure you there will be more to come on this in the coming quarters and years."

Shell, 4Q 2017 earnings

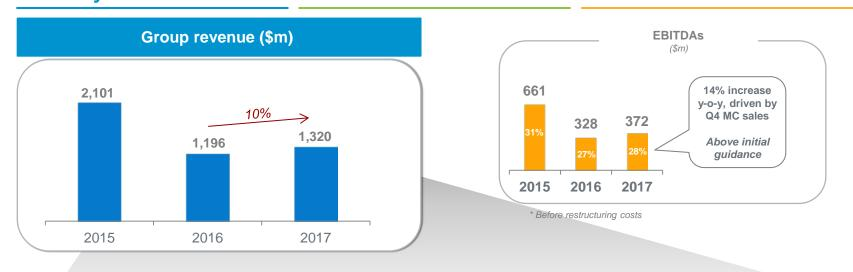
Diversified customer base committed to offshore with significant potential future exploration expenditure positions CGG well to capture growth opportunities as the market recovers

Source: Company information, publicly available information; IOC = International Oil Company; NOC = National Oil Company



¹ Pie chart split based on last 3 year average; ² In 2017; ³ Average includes BP, Total, Eni, Shell, Repsol, Chevron, ConocoPhillips, ExxonMobil

2017: 10% Revenue increase and 14% EBITDAs growth after three years of decline

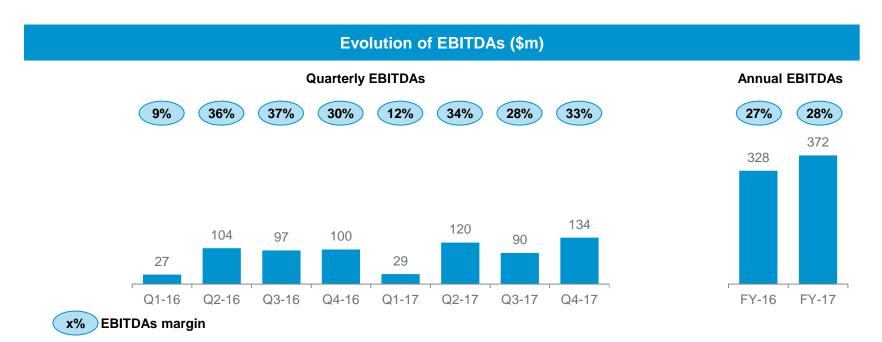




Recovery in revenues combined with cost reductions from the restructuring program positions CGG well for future cash flow generation



CGG's quarterly revenue and EBITDA trend is showing signs of a recovery...



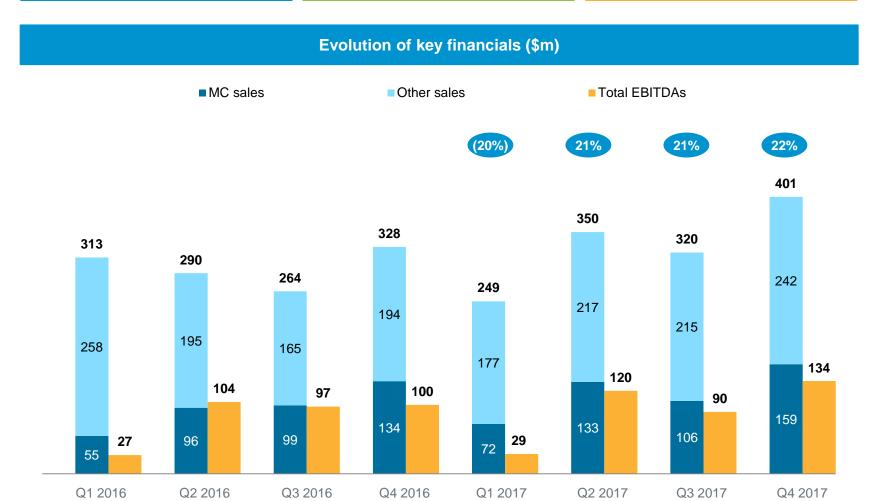
Summary key P&L items (\$m)

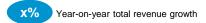
		Quarterly performance						
	Q1-16	Q2-16	Q3-16	Q4-16	Q1-17	Q2-17	Q3-17	Q4-17
Revenues	313	290	264	328	249	350	320	401
% growth	n.a	(7%)	(9%)	24%	(24%)	40%	(8%)	25%
EBITDAs	27	104	97	100	29	120	90	134
% margin	9%	36%	37%	30%	12%	34%	28%	33%

Annual performance					
FY-16	FY-17				
1,196	1,320				
n.a	10%				
328	372				
27%	28%				



...on the back of improving Multi-Client performance







Divisional update

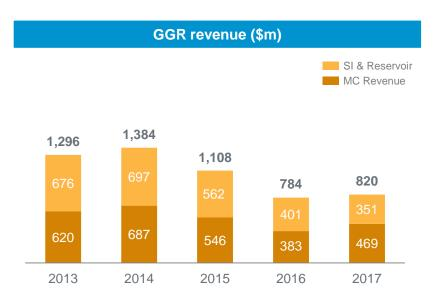


SIR overview

- Transforms data acquired into high quality images to provide O&G companies with valuable information on where hydrocarbons may be trapped
- Seismic data is made available from CGG's Data Acquisition segment as well as from third parties
- CGG has a global network of 28 processing centers across 6 continents as of December 31, 2017
- Reprocess vintage data sets to benefit from latest algorithms and technologies
- Also includes geophysical consulting services, reservoir software sales, and data storage and maintenance

SIR market positioning

- Leading position driven by state-of-the-art computer processing power and techniques and expert geoscientists
- Superior technology and high level of customer service differentiate the company from its competition¹
- Around 15% of staff exclusively focused on R&D and the development of new algorithms as of December 31, 2017



GGR key figures							
\$m	2013	2014	2015	2016	2017		
Revenue	1,296	1,384	1,108	784	820		
% growth		7%	(20%)	(29%)	5%		
EBITDAs	780	851	681	460	486		
% margin		61%	61%	59%	59%		
Capex	585	698	358	355	296		
Excl. MC Capex	105	115	73	60	45		
% growth		10%	(36%)	(18%)	(25%)		

Source: Company information ¹ 2016 Kimberlite report

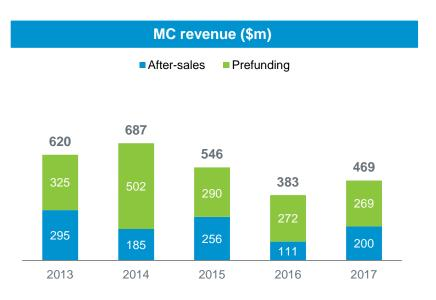


MC overview

- Development and management of seismic surveys that are licensed to a number of clients on a non-exclusive basis
- Multi-Client survey exclusivity period of 5 to 25 years, depending on mining rights' regimes
- With over 950,000 sq. km of data as of December 31, 2017, CGG has the most up-to-date and high-quality multi-client data ideally located to take advantage of upcoming offshore licensing rounds
- Performance of the Multi-Client segment depends on the successful selection/design of new surveys

MC market positioning

- Multi-client library positioned in key mature basins: Gulf of Mexico (US and Mexico), Brazil and North Sea
- 90% of the Library book value offshore as of December 2017
- Brazil and Gulf of Mexico unique sub-salt expertise
- Shop window for integrated technology:
- → Premium offering leveraging advanced data acquisition and processing
- → Extensive reservoir knowledge



MC key figures							
\$m	2013	2014	2015	2016	2017		
Revenue	620	687	546	383	469		
% growth		11%	(21%)	(30%)	22%		
Cash Capex	479	583	285	295	251		
% growth		22%	(51%)	4%	(15%)		
Cash prefunding rate	69%	86%	102%	92%	107%		
Library Book Value	818	947	927	848	831		
Offshore / Onshore	82% / 18%	87% / 13%	88% / 12%	90% / 10%	90% / 10%		



Equipment

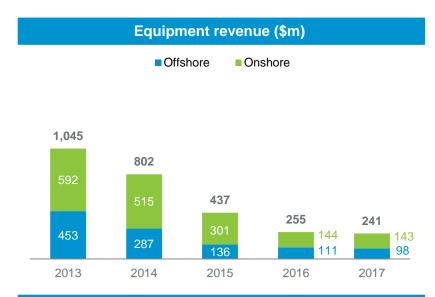
Equipment

Segment overview

- Manufacturing and sale of a full spectrum of systems, sensors and sources for seismic acquisition and downhole monitoring
 - → Collecting seismic data requires an energy source to generate waves that are bounced off the target source
 - → Those waves are then received by specialty equipment on the surface and analysed
- Sercel provides an array of systems for seismic acquisition and reservoir monitoring including:
 - → Sources: vibrators onshore, airguns offshore
 - → Recording: land sensors (e.g., cable and wireless systems) and streamers at sea

Commentary

- Need of marine equipment renewal due to physical obsolescence
 - → Average streamer life is 6-7 years
 - → Average age of existing equipment is c.7 years
 - → CGG has 85% market share in streamer segment
- Need for land equipment renewal after years of under investment
- Drastically reduced break-even point
 - → High operational leverage
 - → Margin expansion boosted by volume increase and lower cost base



Key figures							
\$m	2013	2014	2015	2016	2017		
Revenue	1,045	802	437	255	241		
% growth		(23%)	(45%)	(42%)	(5%)		
External revenue	835	687	401	179	216		
Internal revenue	210	114	37	76	26		
EBITDAs	339	210	68	(6)	(6)		
% margin		26%	16%	n.m.	n.m.		
Capex	55	59	23	12	22		
% growth		7%	(61%)	(48%)	83%		



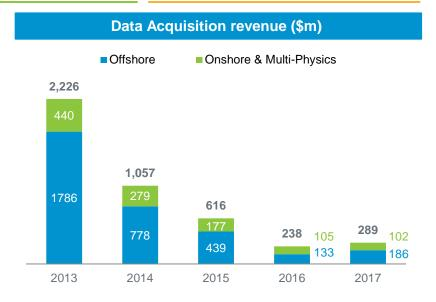
Data Acquisition

Segment overview

- Operation to acquire a suite of different seismic images by land, sea or air
 - → CGG deploys vessels carrying highly sensitive equipment which emits a signal (e.g., acoustic, elastic, etc), detects the reflected energy and records what becomes the raw data. That data is later processed to generate a seismic image
 - → CGG's advanced software and expert personnel scrub the data to remove potential interference, such as air waves or diffractions
- Data is collected worldwide, and can be collected for specific contractual mandates or for addition to the CGG's Multi-Client library
- Marine usual project duration from 3 to 6 months

Commentary


- Enabler for CGG's global offer
- Marine:
 - → 5 vessels mainly dedicated to MC
 - → Right-sized cost structure via terms of the vessels JV
- Land and Multi-Physics:
 - 4/5 land crews with activity centered on North Africa and niche markets
 - → Mining market rebound expected due to recent price increases
 - → High single digit operating income margin expected for Multi-Physics after restructuring



Key figures							
\$m	2013	2014	2015	2016	2017		
Revenue	2,226	1,057	616	238	289		
% growth		(53%)	(42%)	(61%)	21%		
EBITDAs	369	(96)	(24)	(36)	(47)		
% margin		n.m.	n.m.	n.m.	n.m.		
Capex	194	104	34	28	17		
% growth		(46%)	(67%)	(19%)	(39%)		


CGG provides cutting-edge technology and superior data processing capabilities to a wide range of O&G companies

Only global full service seismic and data interpretation company





High barriers to entry driven by technology investment and unique GGR processing capabilities





Long standing NOC/IOC customer base geared to an offshore recovery



